MATH NEWS



Grade 3, Module 1, Topic F

Fall 2014

3rd Grade Math

Module 1: Properties of Multiplication and Division and Solving Problems with Units of 2-5 and 10

Math Parent Letter

This document is created to give parents and students a better understanding of the math concepts found in Eureka Math (© 2013 Common Core, Inc.) that is also posted as the Engage New York material which is taught in the classroom. Module 1 of Eureka Math (Engage New York) covers Properties of Multiplication and Division and Solving Problems with Units of 2-5 and 10. This newsletter will discuss Module 1, Topic F.

Topic F Distributive Property and Problem Solving Using Units of 2 – 5 and 10

Vocabulary Words

• Distributive Property

Unit

Things to Remember!!!

A unit is a group of the same items.

The **distributive property** says that multiplying a number by a group of numbers added together is the same as doing each multiplication separately.

$$5 \times 5 = (3 + 2) \times 5$$

= $(3 \times 5) + (2 \times 5)$
= $15 + 10$
= 25

OBJECTIVE OF TOPIC F

- 1 Apply the distributive property to decompose units.
- 2 Solve two-step word problems involving multiplication and division and assess the reasonableness of answers.
- 3 Solve two-step word problems involving all four operations and assess the reasonableness of answers.

Focus Area-Topic F

Distributive Property and Problem Solving Using Units of 2-5 and 10

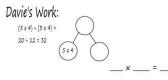
Davie used the distributive property to solve a multiplication problem. Look at his work below, write the multiplication problem Davie solved and complete the number bond.

$$(5 \times 4) + (3 \times 4) =$$

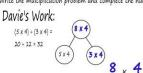
Davie adds 5 fours and 3 fours to get his answer. 5 fours + 3 fours = 8 fours

10013 + 3 10013 - 0 1001

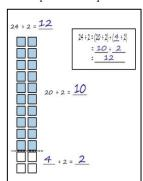
 $(5 + 3) \times 4 = 8 \times 4 = 32$



Write the multiplication problem and complete the number bond.



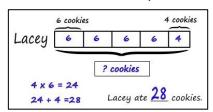
Complete the equation below to solve $24 \div 2 =$



Students will see the same concepts when dividing as they did when multiplying. Students will use smaller facts to solve the larger fact. 24 can be seen as (20 + 4). They will divide the array to show 20 blocks and 4 blocks. 20 divided by 2 is 10, 4 divided by 2 is 2. 10 plus 2 is 12.

Students will begin to solve two step word problems using tape diagrams.

Lacey eats 6 cookies each day at school. On Friday, she drops 2 cookies and only eats 4. Write and solve an equation to show the total number of cookies Lacey eats this week.



We go to school for 5 days a week. Lacey has 6 cookies to eat each day, but on Friday she drops some. So for 4 out of the 5 days she ate 6 cookies. $4 \times 6 = 24$. On Friday she only ate 4 cookies, 24 + 4 = 28.